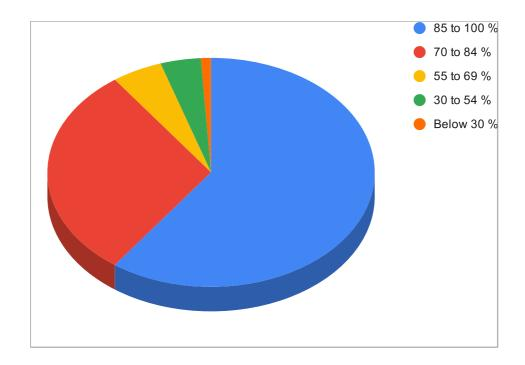
ACHHRURAM MEMORIAL COLLEGE, JHALDA, PURULIA STUDENTS' FEEDBACK: 2021-22

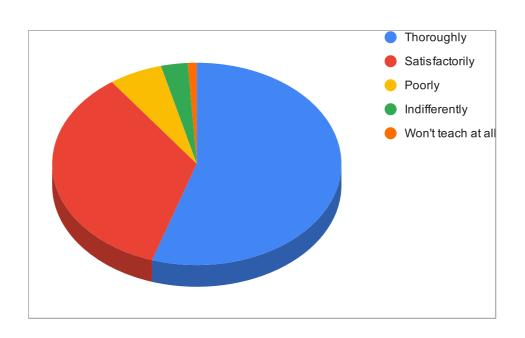
1. How much of the syllabus was covered in the class?

85 to 100 %	70 to 84 %	55 to 69 %	30 to 54 %	Below 30 %	Total
144	72	12	10	2	240



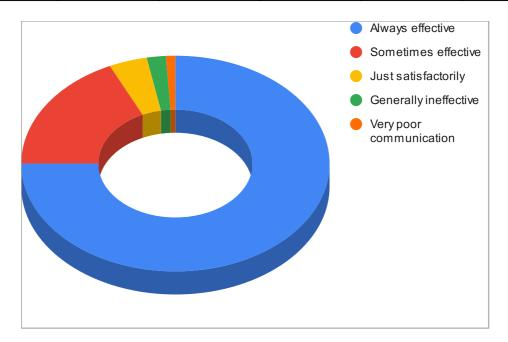
2. How well did the teachers prepare for the classes?

Thoroughly	Satisfactorily	Poorly	,	Won't teach at all	Total
132	84	14	7	2	240



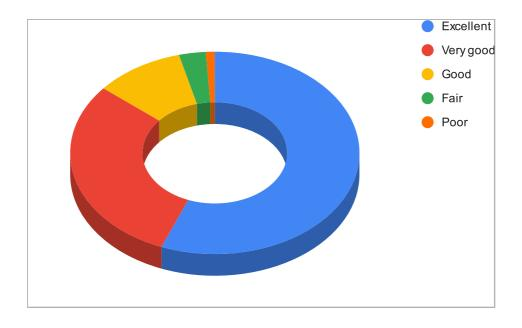
3. How well were the teachers able to communicate?

Always effective		Just satisfactorily	Generally ineffective	Very poor communication	Total
180	43	10	5	2	240



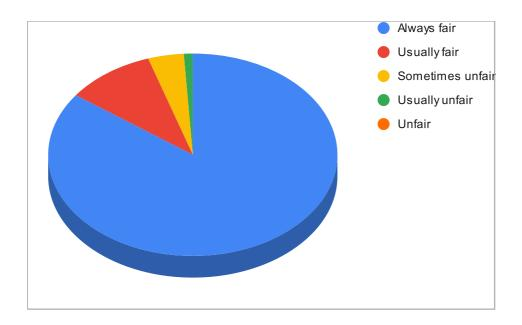
4. The teacher's approach to teaching can best be described as-

Excellent	Very good	Good	Fair	Poor	Total
134	72	24	7	2	240



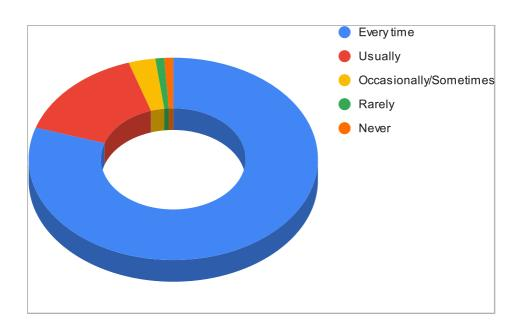
5. Fairness of the internal evaluation process by the teachers-

Always fair	Usually fair	Sometimes	Usually unfair	Unfair	Total
		unfair			



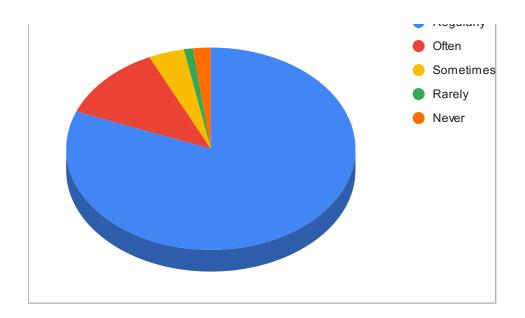
6. Was your performance in assignments discussed with you?

Every time	Usually	Occasionally/So metimes	Rarely	Never	Total
192	36	7	2	2	240



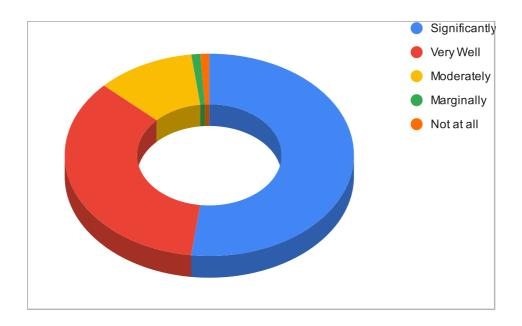
7. The institute takes active interest in promoting internship, student exchange, field visit opportunities for students.

Regularly	Often	Sometimes	Rarely	Never	Total
194	29	10	2	5	240



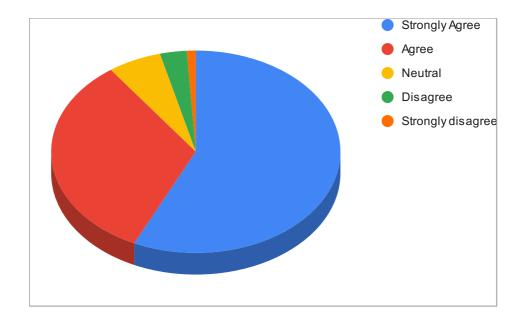
8. The teaching and mentoring process in your institution facilitates you in cognitive, social and emotional growth.

Significantly	Very Well	Moderately	Marginally	Not at all	Total
125	84	26	2	2	240



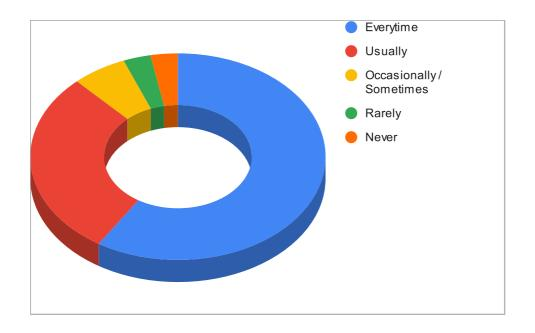
9. The institution provides multiple opportunities to learn and grow.

Strongly Agree	Agree	Neutral	Disagree	Strongly disagree	Total
137	79	14	7	2	240



10. Teachers inform you about your expected competencies, course outcomes and programme outcomes.

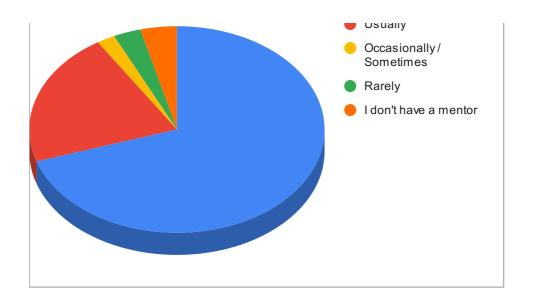
Everytime	Usually	Occasionally / Sometimes	Rarely	Never	Total
142	70	14	7	7	240



11. Your mentor does a necessary follow-up with an assigned task to you.

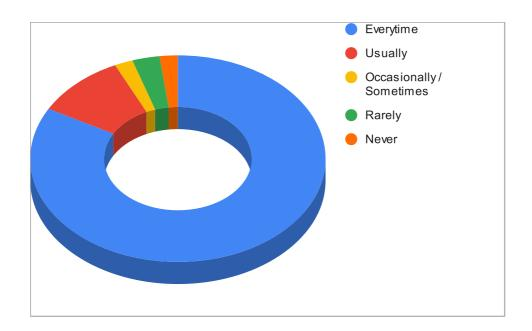
Everytime	Usually	Occasionally / Sometimes	· · ·	I don't have a mentor	Total
168	50	5	7	10	240

Everytime
■ Hsuallv



12. The teachers illustrate the concepts through examples and applications.

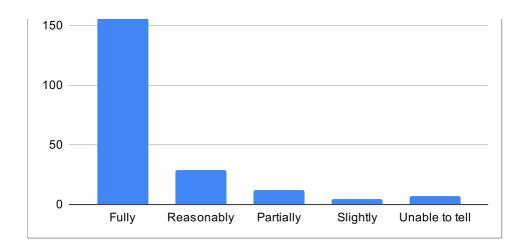
Everytime	Usually	Occasionally / Sometimes	Rarely	Never	Total
199	24	5	7	5	240



13. The teachers identify your strengths and encourage you with providing right level of challenges.

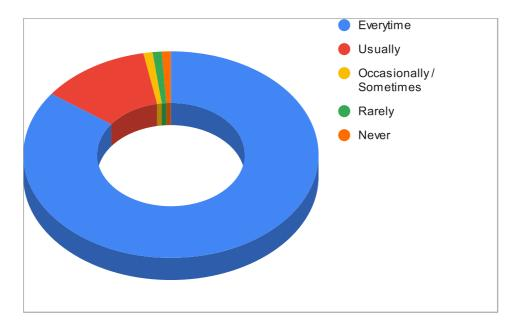
Fully	Reasonably	Partially	Slightly	Unable to tell	Total
187	29	12	5	7	240





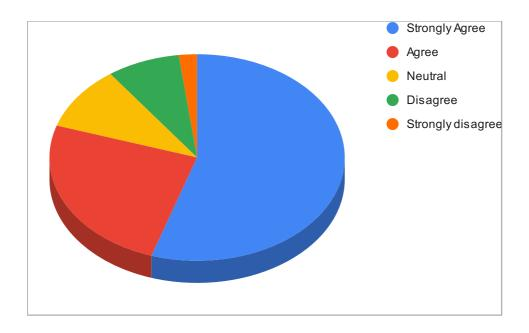
14. Teachers are able to identify your weaknesses and help you to overcome them.

Everytime	Usually	Occasionally / Sometimes	Rarely	Never	Total
204	29	2	2	2	240



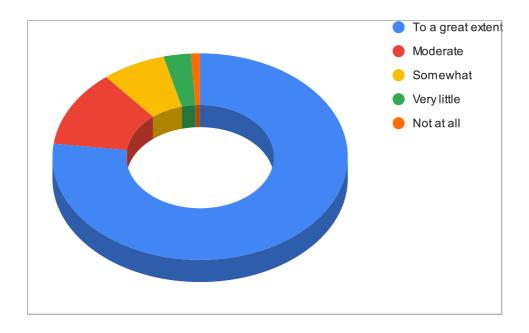
15. The institution makes effort to engage students in the monitoring, review and continuous quality improvement of the teaching learning process.

Strongly Agree	Agree	Neutral	Disagree	Strongly disagree	Total
132	60	24	19	5	240



16. The institute/ teachers use student centric methods, such as experiential learning, participative learning and problem solving methodologies for enhancing learning experiences.

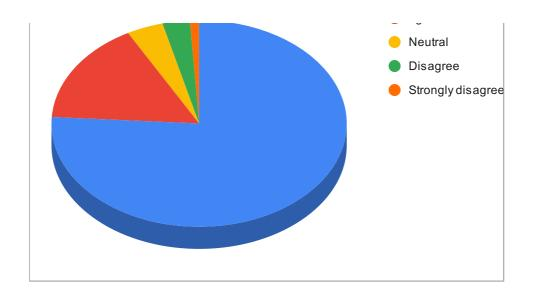
To a great extent	Moderate	Somewhat	Very little	Not at all	Total
185	29	17	7	2	240



17. Teachers encourage you to participate in extracurricular activities.

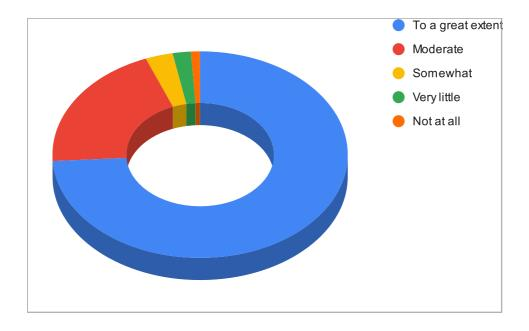
Strongly Agree	Agree	Neutral	Disagree	Strongly disagree	Total
182	38	10	7	2	240





18. Efforts are made by the institute/ teachers to inculcate soft skills, life skills and employability skills to make you ready for the world of work.

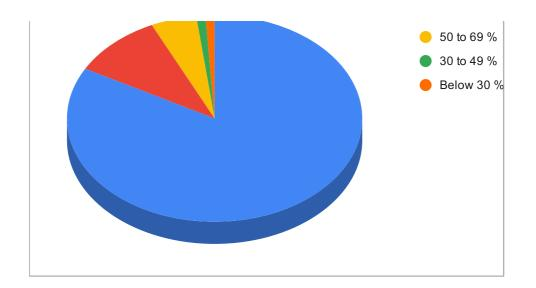
To a great extent	Moderate	Somewhat	Very little	Not at all	Total
178	48	7	5	2	240



19. What percentage of teachers use ICT tools such as LCD projector, Multimedia, etc. while teaching.

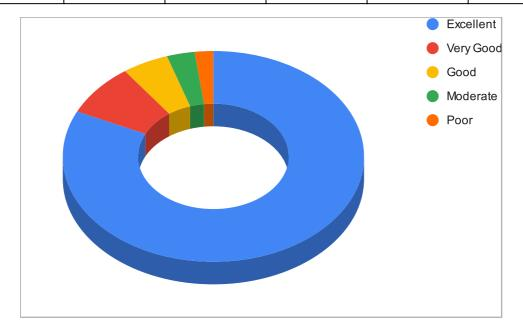
Above 90 %	70 to 89 %	50 to 69 %	30 to 49 %	Below 30 %	Total
199	24	12	2	2	240





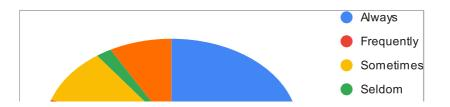
20. How do you grade the Library Facilities?

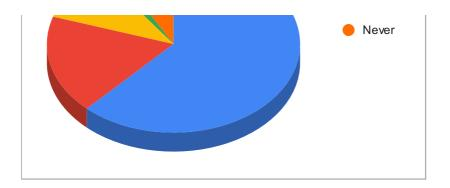
Excellent	Very Good	Good	Moderate	Poor	Total
197	19	12	7	5	240



21. Do you use e-library facilities?

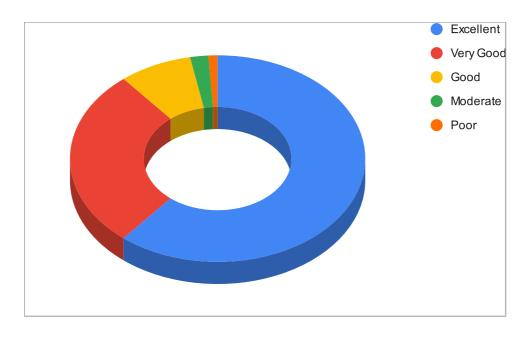
Always	Frequently	Sometimes	Seldom	Never	Total
149	43	24	5	19	240





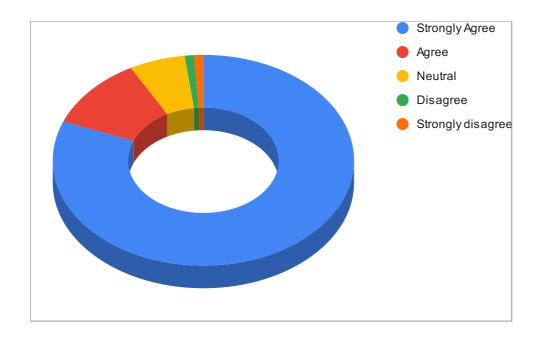
22. How do you grade the sports facilities available in the college?

Excellent	Very Good	Good	Moderate	Poor	Total
146	67	19	5	2	240



23. The overall quality of teaching-learning process in your institute is very good.

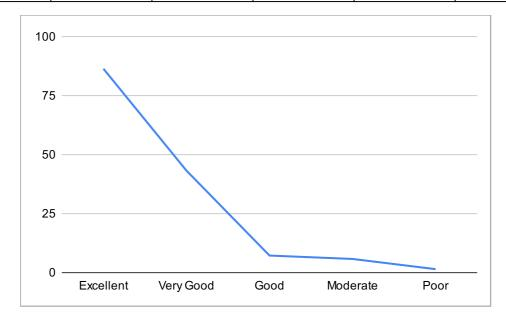
Strongly Agree	Agree	Neutral	Disagree	Strongly disagree	Total
194	26	14	2	2	240



ACHHRURAM MEMORIAL COLLEGE, JHALDA, PURULIA Feedback Form for Parents: 2021-22

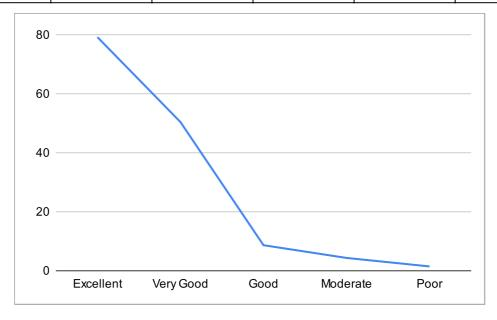
1. Admission System in the college:

Excellent	Very Good	Good	Moderate	Poor	Total
86	43	7	6	1	144



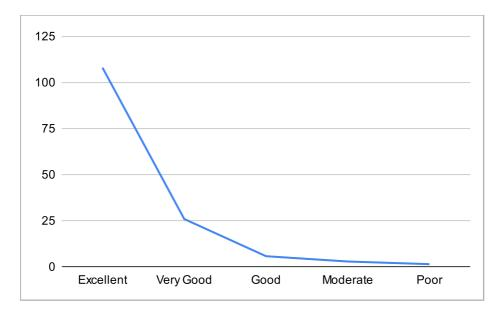
2. Ease of using admission software:

Excellent	Very Good	Good	Moderate	Poor	Total
79	50	9	4	1	144



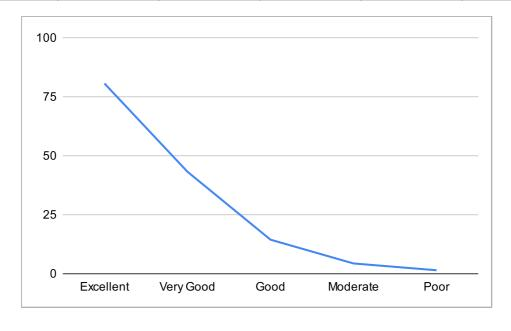
3. College Infrastructure and Buildings:

Excellent	Very Good	Good	Moderate	Poor	Total
108	26	6	3	1	144



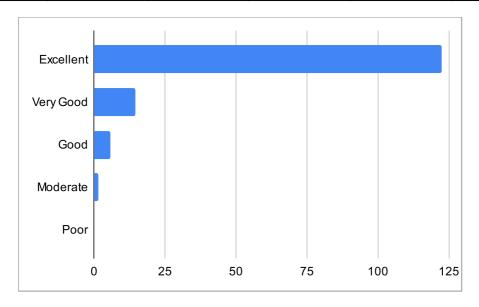
4. College Toilets and Sanitization Facility:

Excellent	Very Good	Good	Moderate	Poor	Total	
81	43	14	4	1	144	l



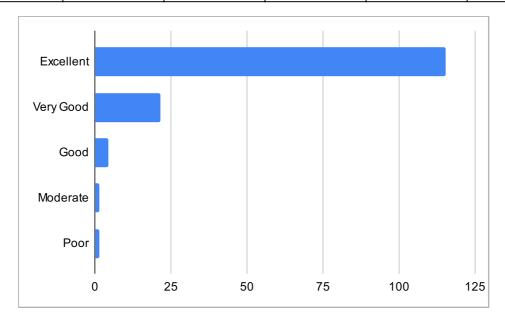
5. Laboratory Facilities in the college:

Excellent	Very Good	Good	Moderate	Poor	Total
122	14	6	1	0	144



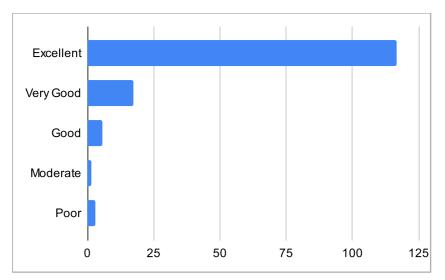
6. Library Facility in the college:

Excellent	Very Good	Good	Moderate	Poor	Total
115	22	4	1	1	144



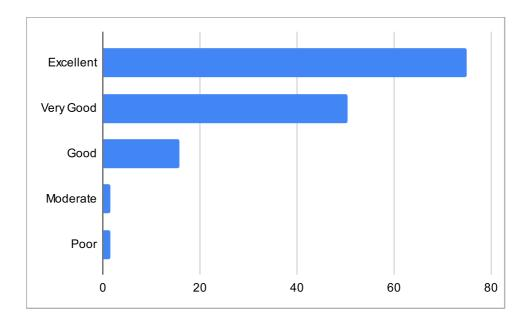
7. Academic Environment in the college:

Excellent	Very Good	Good	Moderate	Poor	Total
117	17	6	1	3	144



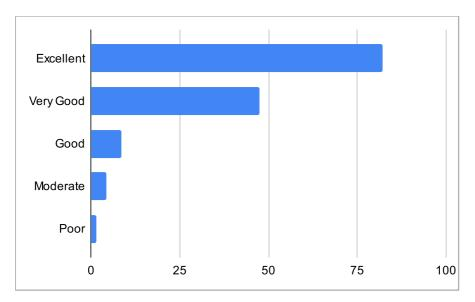
8. Ease of using College office:

Excellent	Very Good	Good	Moderate	Poor	Total
75	50	16	1	1	144



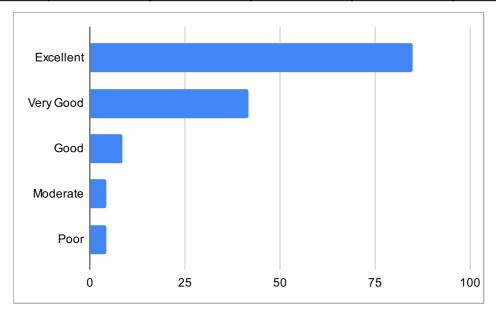
9. Canteen Facility in the college:

Excellent	Very Good	Good	Moderate	Poor	Total
82	48	9	4	1	144



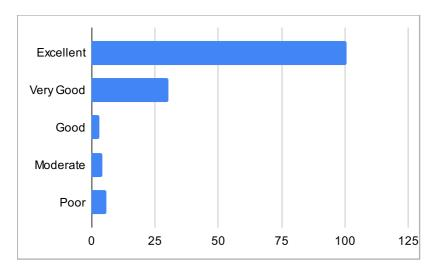
10. Other facilities (NSS, NCC, Gymnasium etc.) provided by the college:

Excellent	Very Good	Good	Moderate	Poor	Total
85	42	9	4	4	144



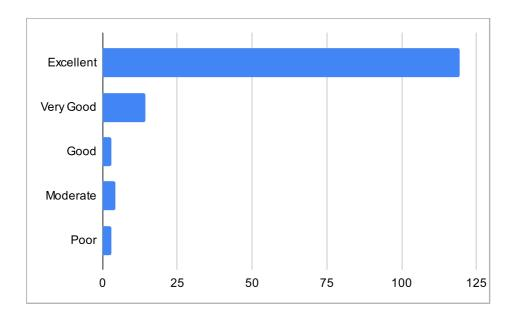
11. Sports and Cultural activities:

Excellent	Very Good	Good	Moderate	Poor	Total
101	30	3	4	6	144



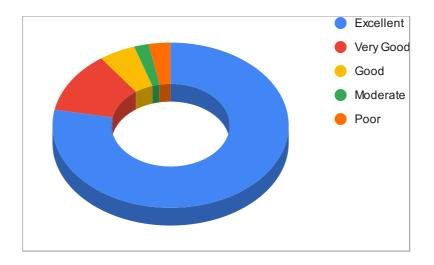
12. Student's Counselling and Guidance by the College:

Excellent	Very Good	Good	Moderate	Poor	Total
120	14	3	4	3	144



13. Use of ICT/Computer Facility in the college:

Excellent	Very Good	Good	Moderate	Poor	Total
112	17	7	3	4	144



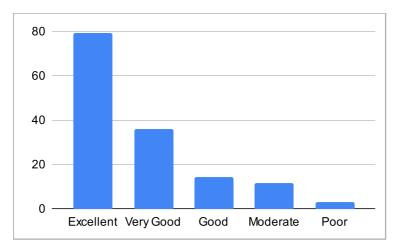
14. Internet facility in the college:

Excellent	Very Good	Good	Moderate	Poor	Total
122	17	1	1	1	144



15. Timelines of conducting lectures, practical, and related activities:

Excellent	Very Good	Good	Moderate	Poor	Total
79	36	14	12	3	144



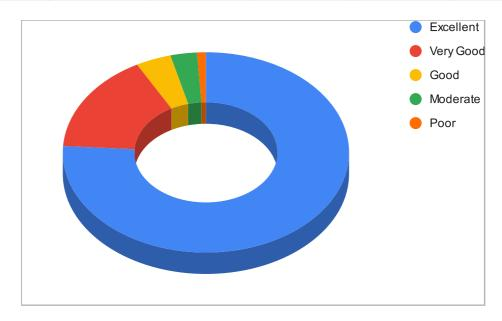
16. Examination system in the college:

Excellent	Very Good	Good	Moderate	Poor	Total
111	17	10	4	1	144



17. Job Placement facility from the college:

Excellent	Very Good	Good	Moderate	Poor	Total
109	23	6	4	1	144

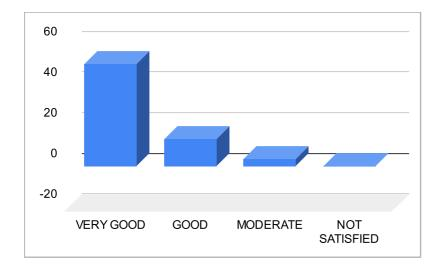


ACHHRURAM MEMORIAL COLLEGE, JHALDA, PURULIA ALUMNI FEEDBACK DATA

YEAR: 2021-22

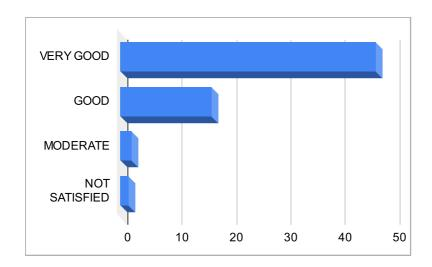
Q1. What is your assessment of the teaching-learning of the college when you were a student?

VERY GOOD	GOOD	MODERATE	NOT SATISFIED	TOTAL
50	13	3	0	67



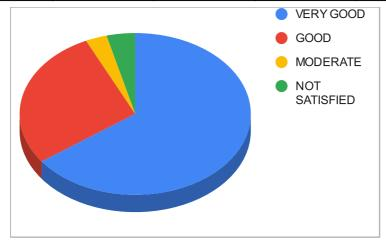
Q2. What is your opinion about the library facilities?

VERY GOOD	GOOD	MODERATE	NOT SATISFIED	TOTAL
47	17	2	1	67



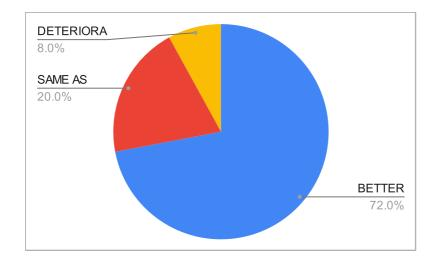
Q3. What is your opinion about the sports facilities?

VERY GOOD	GOOD	MODERATE	NOT SATISFIED	TOTAL
44	19	2	3	67



Q4. How would you assess the development of the college since you passed out?

BETTER	SAME AS BEFORE	DETERIORATED	TOTAL
48	13	5	67



Q5. How would you rate the college?

EXCELLENT	VERY GOOD	GOOD	NOT SATISFIED	TOTAL
40	23	2	1	67

